

Features

- · Cool white LED Light with Dimmable touch control
- · Mirrored interior with 4 adjustable glass shelves
- Includes Defogger with push button
- · Includes one outlet without USB port
- · Includes installation hardware for recess mounting
- Can be recessed or surface mounted (surface mounting is included)
- 3X LED Magnifying Mirror
- · Energy efficient LED lighting:

Kelvin	6500
CRI	+08
Lumens*†	1620
R9 Value*	50+
Watts (AC)	60
Lumens per Watt	90

Construction

- Grey aluminum body and door frame
- 3 mirror design rear of cabinet and both sides of door
- · Concealed finger pull-door edge
- Three pieces DTC 155° self-closing hinges for each door
- Adjustable shelving at 3-1/7" (80 mm) increments
- · Single field wire into electrical shelf Front access serviceability

Codes/Standards Applicable

Electric Option Models are ETL certified to:

- UL 962
- CSA Standard C22.2 No. 68

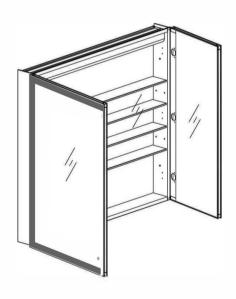
Dimensions

Height: 32" (813 mm) Width: 30" (762 mm)

Depth: 5" (127 mm) When surface mounted

1" (25 mm) When recessed



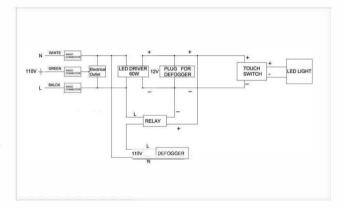


Installation Options

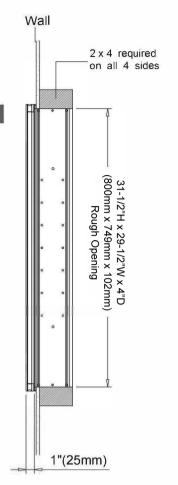
- Recessed Mount Rough Opening 31-1/2" H x 29-1/2" W x 4" D
 (800mm H x 749mm W x 102mm D)
- · Surface Mount Surface Mount Kit is included

Electrical System


- 60 Watts LED Driver
- INPUT: 120VAC 60HZ 1.2A
- OUTPUT: 12VAC 5.0A
- · Field wire location as shown in drawing
- 1/2" conduit (Ø 7/8" actual) electrical knockout location shown below
- Included field wire cable clamp
- Circuit Diagram



Circuit Diagram

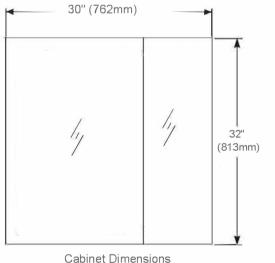


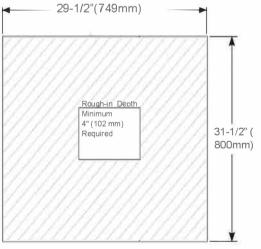
Recessed Mount



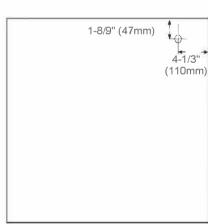
Wall

Surface Mount





Rough-in Dimensions



Back of Cabinet - Wire Access Location